Caisson Gauges with Bourdon Tube

Bayonet Ring Case Stainless Steel (Ch), Nom. Case Size 160

Accuracy Class 1.0 Model

RCaiCh 160

Application

Measurement of the pressure inside of overpressure chambers, e.g. caissons, living chambers, hyperbaric chambers and decompression chambers at underwater service.

The medium that is let into the chamber (compressed air usually) enters through a hole at the lower side of the case into the pressure gauge. The pressure, by effecting the Bourdon tube from outside, causes a movement of the measuring element to the inside direction, which gives a proportional measure for the pressure. The pointer movement transfers the movement of the Bourdon tube into a pointer turn in clockwise direction.

Nominal Case Size (NCS)

160 (6")

Accuracy Class (EN 837-1)

1.0 (i.e. less than ± 1.0% of full scale value)

Pressure Ranges (EN 837-1)

0-0.6 bar to 0-16 bar

Pressure Limitations

Steady pressure: full scale value

Cyclic pressure: 90% of full scale value

Temperature Limitations

-40 °C / +60 °C

Temperature Caused Error

The accuracy error caused by media or ambient temperatures differing from +20 °C (+68° F) is significant. In accordance with EN 837-1 it may be up to .4 % f.s. per each 10 °C (18°F).

Protection Type (EN 60529 / IEC 529)

IP 54

Standard Configuration

Pressure Entrance

2 venting holes radial at the bottom of the case

Fixing Device

Stainless steel holding chain radial at the case top (standard); optionally case configurations **Rh**, **Fr or BFr** (compare page 2)

Bourdon Tube

Bronze, C-form, soft soldered (Bourdon tube carrier: brass)

Movement

Brass/German silver

Dial

Aluminum alloy, black figures, white background

Pointe

Micro adjustable pointer, mechanism aluminum, for zero adjustment at air pressure changes

Case and Ring

Bayonet ring case stainless steel

armaturenbau.com

Window

Single strength glass

Further information about advantages, applications, specifications, temperature limitations and pressure ranges of Bourdon tube pressure gauges, accuracy classes 1.0 and 1.6 according to EN, can be found on general information leaflet 1000.



Special Configurations e.g.

- Pressure scale in mWC or other measuring units; other special scales, scales with fine division (with knife edge pointer)
- Arcylic glass window or laminated safety glass
- ≥ 0-2.5 bar: Maximum indicating pointer, adjustable from outside, with separate adjustment key, acrylic glass window; optionally with fixed adjustment key
- Higher accuracy upon request

How to Order:

Model and NCS: RCaiCh 160

Ordering number for

wetted material: -1 = Brass/bronze

Code letters for

case configuration: Rh, Fr, BFr

(see page 2) (standard case with holding chain

= without code letter to add)

Pressure range: 0-0.6 bar, 0-1 bar, 0-1.6 bar,

0-2.5 bar, 0-4 bar, 0-6 bar, 0-10 bar or 0-16 bar

Special options: (see above)

Examples: • RCaiCh 160-1, 0-1 bar

• RCaiCh 160-1, Rh, 0-2.5 bar



ARMATURENBAU GmbH
Manometerstraße 5 D-46487 Wesel - Ginderich
Phone: (0 28 03) 91 30-0 Fax: (0 28 03) 10 35

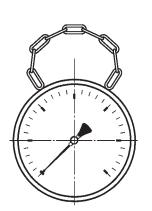
mail@armaturenbau.com

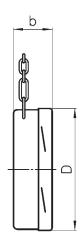


Subsidiary Company and Sales East Germany and Eastern Europe

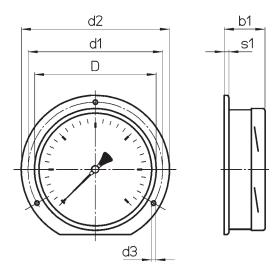
Case Configurations, Code Letters, Dimensions and Weight

Holding chain without code letter to add

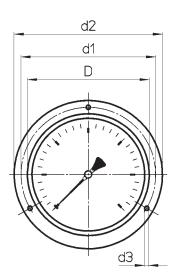


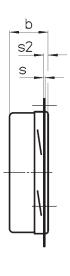


Rear mounting flange, code letters: **Rh**

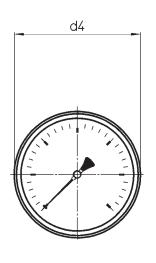


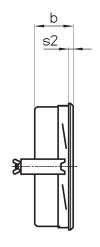
Front mounting flange, code letters: **Fr**





U-clamp for panel mounting, code letters: **BFr**





Version Fr = Front flange with longholes attached to the case and a separate cover front ring

Dimensional Data (mm / inches) and Weight (kg / lb)

Nom. Case Size NCS	b	b1	D	d1	d2	d3	d4	S	s1	s2	Weight (approx.)
160 6	51 2	54 2.13	161 6.34	178 7	196 7.72	5.8 .23	167 6.57	2 .08	6 .24	6 .24	0.90 1.98

Recommended panel hole: Case configuration Fr: Ø 164 mm +1 mm (6.46")

Case configuration **BFr**:Ø 162 mm +1mm (6.38")